

# **High-precision Incremental Displacement Sensor**

Series 8738

Code: 8738 EN Delivery: ex stock Warranty: 24 months



- 0 ... 100 mm
- Accuracy up to ± 0.5 µm
- Diameter up to 8 mm
- Vibration resistant and dust proof
- High protection class up to IP66

### **Application**

Incremental magnetic measuring heads offer maximum precision over the full range of measurements. As a result of the magnetic operating principle and the robust mechanical construction, they are insensitive to soiling and are therefore ideally suited to use in production facilities.

Thanks to the high quality of their measurements, their high protection and long service life, these sensors are used in many technologies (industry, research, development etc.).

Typical applications include:

- Monitoring both slow and fast movements between machine parts
- Measurements of position and positional changes in components and structural foundations, of servo regulators, valve and robot controllers
- Measurement of growth, and so on

# **Description**

The incremental displacement sensors are based on a magnetic principle: consisting of a magnetic scale and a multi-slot reading head that responds to changes in magnetic flux, they detect linear movements with high precision and resolution. The scale of ferromagnetic alloy - or magnetic tape - is magnetized by an alternating magnetic field with a pole spacing of 0.2 mm. A special recording head and a laser measurement system guarantee that the graduations are very precise. From the magnetic pattern on the scale, the multi-slot reading head generates a signal proportional to the movement.

The analog signal generated by the reading head is electronically divided and digitized. Changes in length can be measured with a resolution of from 1 µm down to 0.1 µm. Thanks to its slim shape with a diameter of 8 mm and its high accuracy over the full range of measurements, model 8738 DK is particularly suitable for use in multi-point measuring equipment. The spindle and spindle guide are protected from dust by a bellow.



#### **Technical Data**

Order Code	Measu- ring Range [mm]	L	L1	L2	imensio	øns [m	m] øD2	KA	øW	тѕ	Resolu- tion [µm]	Accuracy	Max. Reaction Speed [m/min]	Mass of Sensor without Cabel [kg]	Pro- tection Class
8738-DK805R5	0 5	82	22.3	11	49.5	8	8	-	-	8.1	0.5	1.5	100	0.02	IP66
8738-DK812R5	0 12	109.7	33	19.5	57.2	8	8	-	-	8.1	0.5	1.5	100	0.03	IP66
8738-DK25PR5	0 25	179.5	38.5	33.8	107.2	20	20	20	6	12	0.5	2	250	0.3	IP64
8738-DK830R	0 30	195.2	39.6	45.7	109.9	8	12	17	4	8.1	0.1	1.3	80	0.07	IP53
8738-DK50PR5	0 50	286	63	44	179	20	20	20	6	12	0.5	2	250	0.36	IP64
8738-DK100PR5	0 100	443.5	114	38.5	291	20	25	20	8	12	0.5	4	250	0.63	IP64

#### Electrical values

Excitation voltage :  $5\ V \pm 5\ \%$  Output signal: A/B/Z phasing signal (line driver RS422) Current consumption: max. 300 mA Power consumption: 1 W

#### Environmental conditions

Nominal temperature range: from  $0 \, ^{\circ}\text{C}$  to  $50 \, ^{\circ}\text{C}$  Storage temperature range: from -20  $^{\circ}\text{C}$  to  $60 \, ^{\circ}\text{C}$ 

#### Mechanical values

Influence of temperature: (coefficient of thermal expansion of steel)  $12 \times 10^{-6} \, / \mathrm{K}$ 

Rod drive: spring force (compressed air, vacuum optional)

Protection class without interpolator and connector:

model 8738-DK IP64

Weight: < 0.6 kg

Bending radius: with flexible mounting position < 50 mm
with fix mounting position < 20 mm

Vibration resistance: 100 m/s

Shock resistance: 1000 m/s

Reference marker:

Displacement force (horizontal):  $< 0.4 \pm 0.25 \text{ N}$ Durability: 5 million cycles

Electrical connections:

Shielded cable, length 2.5 m (model 8738-DK830R, length 2.4 m, interpolation box and 8 pin connector, (DK series) for 9140.

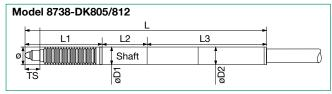
Wiring:	Output signal	8738-DK	8738-CE-22
	+5 V	purple	red
	0 V/GND	black	white
	Α	blue	blue
	*A	yellow	yellow
	В	orange	orange
	*B	grey	grey
	Z	red	green
	*Z	white	purple

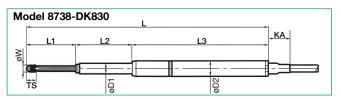
### **Mounting instructions**

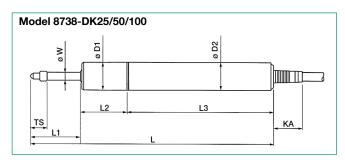
It is important to ensure that the sensor housing is not too tightly clamped when mounting. Although the shaft has been specially hardened, excessive tightening torques should be avoided (max. 0.06 Nm).

The accuracy of the measurement depends on the parallelism achieved during assembly; the mounting bracket should be designed and machined in such a way that the parallelism of the measuring head to the surface achieved during assembly is kept within 0.3 mm/100 mm.

## **Dimensional drawing**







# The CAD drawing (3D/2D) for this sensor can be imported online directly into your CAD system.

Download via www.burster.com or directly at www.traceparts.com. For further information about the burster traceparts cooperation refer to data sheet 80-CAD-EN.

## **Order Information:**

Incremental displacement sensor, measurement range 5 mm, straight cable outlet, 1.5 µm accuracy

Model 8738-DK805R5

Incremental displacement sensor, measurement range 25 mm, straight cable outlet, 2 µm accuracy

Model 8738-DK25PR5

# Accessories

Probe tip with carbide ball, ø 3 mm, M 2.5

(part of delivery) Model 8738-Z001
Indicator: Digital display 9140, DIGIFORCE® 9307

please refer to section 9 of the catalog.

#### Connecting cable

Connecting cable, length 3 m,

for connection to DIGIFORCE® 9307 Model 99163-8738-CE22-03

Connecting cable for incremental displacement sensor 8738-DK, length 3 m, **Model 8738-CE22-03** 

Connecting cable, length 3 m,

for connection to Digital Display 9140 Model 8738-CK22-03

#### **Options**

Resolution 0.1 µm, accuracy 1 µm Model 8738-DK805R Pneumatic lining (Push): Model 8738-DK812VR

The rod is pushed inside by spring forces and pushed outside by compressed air.

number of inside by spring forces and pushed outside by minimum pressure:

number of inside by spring forces and pushed outside by minimum pressure:

number of inside by spring forces and pushed outside by minimum pressure:

number of inside by spring forces and pushed outside by minimum pressure:

number of inside by spring forces and pushed outside by spring forces are pushed

Resolution 0.5 µm, accuracy 1.5 µm, 90° cable outlet

Model 8738-DK805LR5